

Adding a Report to the Home Screen (Starred Reports)

Last Modified on 05/17/2024 11:00 am EDT

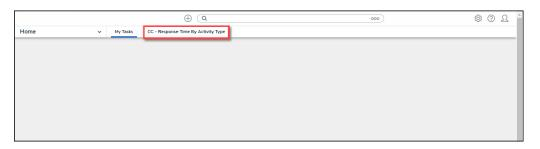
Overview

Users can favorite reports within the system by clicking the **Star** icon on the *Report* screens.





Starred Reports will appear in the **Tab** section on the user's *Home* screen, next to the *My Tasks* tab. The system uses the Report's name as the name of the Tab on the *Home* screen.



Starred Report Tab

Once a Starred report is opened, the report data is not updated. The data represents a snapshot of the report data. Click the **Refresh** icon to update the report data on the open report.



Refresh Icon

Related Information/Setup

Please follow the link below for more information regarding the Navigation Bar.

• User Interface

Please follow the link below for more information regarding the My Tasks section.

• My Tasks

Please follow the link below for more information on refreshing report data.

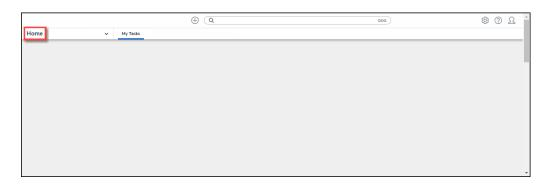


• Loading & Caching Reports

Navigation

The Report types and Tab Labels will vary depending on the App you are currently logged into, and they may not reflect the exact Report types and Tab Labels reflected on your screen. For illustration purposes, we are using the Risk Management App. However, the navigation and functionality are the same for all Resolver Applications.

1. From the *Home* screen, click on the **Home** dropdown.



Home Dropdown

2. Click the **Reports** link from the **Home** dropdown menu.

		⊕ (q	000	\$ \$ \$ \$ \$ \$ \$ \$
Home	~	My Tasks		
Home				
Reports				
Library				

Reports Link

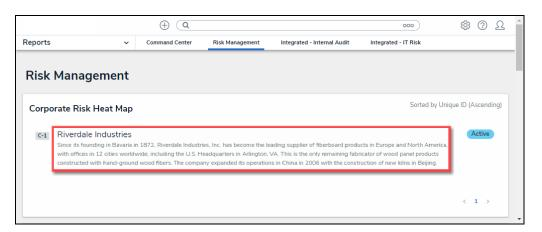
3. From the *Reports* screen, navigate to the type of Report you want to add to your *Home* screen by clicking the corresponding tab.



			⊕ (Q			000	(ĝ)	?	Ω
Reports		~	Command Center	Risk Management	Integrated - Internal Audit	Integrated - IT Risk			
Comn	nand Cente	er							
Closed	Activity List					Sorted by	/ Unique ID (/	Ascenc	ding)
cioseu	Activity List								
C-1	Riverdale Indu	stries						Active	
	-				ading supplier of fiberboard produ VA. This is the only remaining fab		1,		
	constructed with har	1d-grour	nd wood fibers. The comp	any expanded its ope					
							<	1 >	

Reports Tab

4. From the *Select Reports* screen, click the report you want to add to your *Home* screen.



Report Name Link

Adding a Report to the Home Screen

Data Grids and Data Analytic reports cannot be added to the *Home* screen.

Adding a Repeatable Form report to the *Home* screen can cause performance issues, depending on the amount of data within the report.

1. From the Report, click the Star Icon.

		\oplus (Q				00	•		ŝ	?	Ω
Reports	~	Command Center	Risk Management	Integrated - Inte	rnal Audit	Integrated - IT	Risk				
٩			RM - Co	mpany F			৫৩	۲	c	ß	Ŵ
Riverdale Industries					Ma	-					x
🔤 Business Unit 1						Last (Jpdated: Ju	un 16,	, 2023	3 9:54	AM
🔤 Business Unit 2			C-1 Riverdale I	ndustries							
+- © Corporate											
+ Shared Services	5		The following report pro residual likelihood within		e overview of r	isks. It plots each	n risk by re	sidual	impa	ct and	
4			Probable								



Star Icon

- ⊕ (**Q** \$ 2 000 Reports Command Center Risk Management Integrated - Internal Audit Integrated - IT Risk ~ Q 🖋 🏠 9 C ß W T **RM** - Company Risk Heat Control Riverdale Industries Add Report To Home 🛛 🗙 Business Unit 1 Label report 🛛 💩 Business Unit 2 C-1 Riverdale Industries RM - Company Risk Heat Map - Corporate - Shared Services Make this report your landing page The following report provides a corpora residual likelihood within the heat map. + ADD TO HOME Probable
- 2. From the *Add Report To Home* pop-up, select the +Add To Home link.

+Add To Home Link

 The *Add Report To Home* pop-up will close, and the **Star** icon will appear solid, indicating that the report has been added to the user's *Home* screen.

	\oplus (Q			(000	ŝ	?	Ω
Reports ~	Command Center	Risk Management	Integrated - Internal Audit	Integrated - I	T Risk			
Q		RM - Co	mpany Risk H		* 9 T	° 0	ß	Ŵ
C Riverdale Industries Business Unit 1			V	lap Las	t Updated: Jun	16, 202	3 9:54	
Business Unit 1 Business Unit 2 Orporate		C-1 Riverdale I	ndustries					
Shared Services		The following report pro residual likelihood within	vides a corporate overview c 1 the heat map.	of risks. It plots ea	ch risk by resid	ual impa	ict and	
4		Probable						

Star Icon

Setting a Report as Your Home Screen

Before you can set a Report as your *Home* screen (landing page), you need to first add the Report to the *Home* screen.

1. From the *Report*, click the **Star** icon.



	\oplus (Q			000	尊 ② 오
Reports ~	Command Center	Risk Management	Integrated - Internal Audit	Integrated - IT Risk	
٩		RM - Co	mpany Risk He	at 🖉 📩 🤊 🔻	€ 🕅
Compared and the second s			Ma	ар	X
Business Unit 1				Last Updated: Jun 1	L6, 2023 9:54 AM
Business Unit 2		C-1 Riverdale I	ndustries		
+- 💌 Corporate					
+ Shared Services					
		The following report pro residual likelihood withir		risks. It plots each risk by residu	ual impact and
		Probable			

Star Icon

2. Click the **Make this report your landing page** checkbox.

		⊕ (Q				c	000	ŝ	B (2) L	
Reports	~	Command Center	Risk Management	Integrated - Inte	ernal Audit In	tegrated - I	T Risk			
٩			RM - Co	mpany l	Risk Heat	ø	* 9	t S	L 🖬	
Riverdale Industrie	es.						Add Re	port To He	ome 🗙	
🔤 Business U	nit 1							Lab		
🗕 📼 Business U	nit 2		C-1 Riverdale I	ndustries		Label report				
+- © Corporate					RM - Compar	ny Risk Hea	at Map			
+- 💀 Shared Ser	vices					Make t	this report ye	our landin	g page	
			The following report pro residual likelihood within						57-5-	
							🛍 REMO		И НОМЕ	
4		~	Probable							

Make This Report Your Landing Page Checkbox

3. When selected, the **Make this report your landing page** checkbox outline will change color from light gray to blue, indicating that the report is selected to be the new *Home* screen (landing page).

	⊕ (Q				0	00	6	2 () \$
Reports ~	Command Center	Risk Management	Integrated - Inte	rnal Audit In	tegrated - IT	「 Risk		
٩		RM - Co	mpany F	Risk Heat	ø	* 9	τ C	B
Riverdale Industries						Add Re	port To H	ome 🗙
Business Unit 1 Business Unit 2 H e Corporate		c-1 Riverdale I	ndustries	RM - Compa	ny Risk Hea	t Map	Lab	el report
+ Shared Services		The following report pro residual likelihood withir			/lake t	his report y	our landin	g page
						🛍 REM	OVE FRO	м номе
٩		Probable						

Make This Report Your Landing Page Checkbox - Selected (blue)